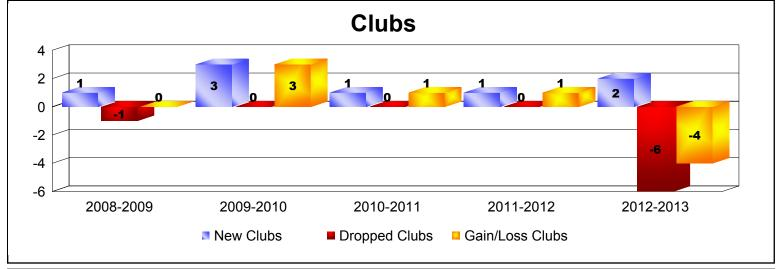
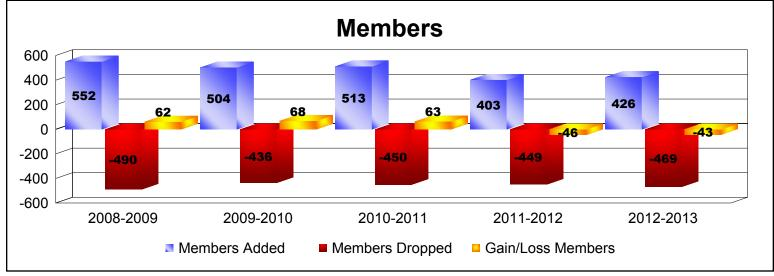
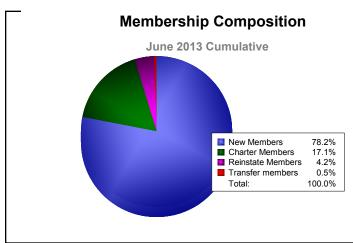
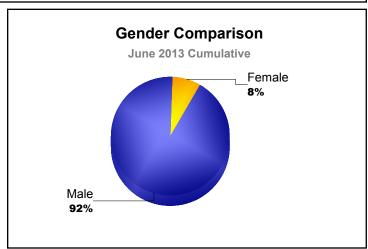
District 355 B3 As of June 2013 Cumulative

Year	New Clubs	Dropped Clubs	Gain/ Loss Clubs	New Members	Charter Members	Reinstate Members	Transfer Members	Total Member Added	Total Members Dropped	Gain/ Loss Members
2008-2009	1	-1	0	506	37	5	4	552	-490	62
2009-2010	3	0	3	377	109	13	5	504	-436	68
2010-2011	1	0	1	453	42	15	3	513	-450	63
2011-2012	1	0	1	352	37	11	3	403	-449	-46
2012-2013	2	-6	-4	333	73	18	2	426	-469	-43
Average	2	-1	0	404	60	12	3	480	-459	21









MBR0065 Page 1 of 1 9/12/2013 11:20:23AM